North Hall Further Processing October 20, 2011



AMERICAN UNIVERSITY











AMERICAN UNIVERSITY Photo A. Hughes Hall






Photo B. President's Office Building







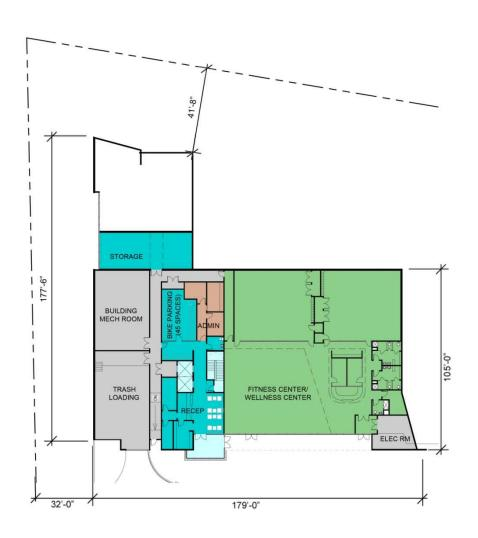




North Hall – Site Plan – October 20, 2011



North Hall – Ground Floor Plan – October 20, 2011



GROUND FLOOR

- 8,700 SF PROGRAM SPACE
- 4,110 SF SUPPORT
- 3,475 SF SHARED SPACES/ RESIDENCE HALL
- 480 SF RESIDENTIAL LIFE SUPPORT
- 935 SF LOBBY/ CIRCULATION

17,700 GSF - GROUND FLOOR

RESIDENTIAL FLOORS

16,700 GSF - FLOORS 2-7 9,600 GSF - FLOOR 8



307 SF/BED

2

TYPE A UNITS - 36 STUDENT BEDS (9 UNITS) TYPE B UNITS - 1 STUDENT BED (1 UNIT) TYPE C UNITS - 12 STUDENTS (2 UNITS) FACULTY UNIT (1 UNIT)

3 - 7

TYPE A UNITS - 36 STUDENT BEDS (9 UNITS) TYPE B UNITS - 2 STUDENT BEDS (2 UNITS) TYPE C UNITS - 18 STUDENTS (3 UNITS)

8

TYPE A UNITS - 28 STUDENT BEDS (7 UNITS) TYPE B UNITS - 1 STUDENT BED (1 UNIT)

LOBBY / CIRCULATION

- PROGRAM SPACE
- RESIDENTIAL LIFE SUPPORT
- SHARED SPACES RESIDENCE HALL

SUPPORT





North Hall – Typical Floor Plan – October 20, 2011



GROUND FLOOR

- 8,700 SF PROGRAM SPACE
- 4,110 SF SUPPORT
- 3,475 SF SHARED SPACES/ RESIDENCE HALL
- 480 SF RESIDENTIAL LIFE SUPPORT
- 935 SF LOBBY/ CIRCULATION
- 17,700 GSF GROUND FLOOR

RESIDENTIAL FLOORS

16,700 GSF - FLOORS 2-7 9,600 GSF - FLOOR 8

126,500 GSF - TOTAL BUILDING

358 BEDS TOTAL 244 (TYPE A @ 755 SF) 12 (TYPE B @ 300 SF) 102 (TYPE C @ 1,045 SF)

TYPE A UNITS - 36 STUDENT BEDS (9 UNITS) TYPE B UNITS - 1 STUDENT BED (1 UNIT) TYPE C UNITS - 12 STUDENTS (2 UNITS) FACULTY UNIT (1 UNIT)

TYPE A UNITS - 36 STUDENT BEDS (9 UNITS) TYPE B UNITS - 2 STUDENT BEDS (2 UNITS) TYPE C UNITS - 18 STUDENTS (3 UNITS)

TYPE A UNITS - 28 STUDENT BEDS (7 UNITS) TYPE B UNITS - 1 STUDENT BED (1 UNIT)

LOBBY / CIRCULATION SHARED SPACES - RESIDENCE HALL SUPPORT UNIT TYPE A UNIT TYPE B

UNIT TYPE C

The Applicant requests the flexibility to vary the location and design of all interior components, including partitions, structural slabs, doors, hallways, columns, stairways, mechanical rooms, elevators and toilet rooms, provided that the variations do not change the exterior configuration of the structure












North Hall – Perspective View 1 – from McDowell



BUILDING ENTRANCE

The Applicant requests the flexibility to vary the final selection of the exterior materials within the color ranges and material types as proposed, based on the availability at the time of construction. The Applicant requests the flexibility to make refinements to exterior details and dimensions, including belt courses, sills, bases, cornices, façade patterns and articulation, railings, and trim.

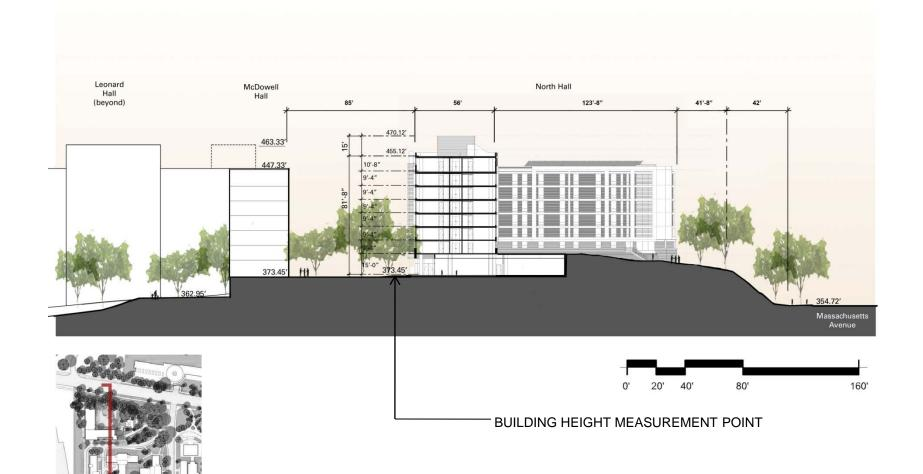








North Hall – Site Section – October 20, 2011















AMERICAN UNIVERSITY North Hall – Existing View From 45th Street





AMERICAN UNIVERSITY North Hall – Massing View From 45th Street





North Hall – Outline View From 45th Street









North Hall – Outline View From Wesley Seminary













